# A Phase 2 study of autologous tumor infiltrating lymphocytes (TIL; lifileucel [LN-144]/LN-145) in patients with solid tumors

Jason Chesney<sup>1</sup>, Jose Lutzky<sup>2</sup>, Sajeve Samuel Thomas<sup>3</sup>, Jorge Nieva<sup>4</sup>, Eva Muñoz Couselo<sup>5</sup>, Juan Francisco Moreno Rodriguez<sup>6</sup>, Juan Jesus Martin-Liberal<sup>7</sup>, Alex Cacovean<sup>8</sup>, Huiling Li<sup>8</sup>, Zelanna Goldberg<sup>8</sup>, Maria Fardis<sup>8</sup>, Scott Gettinger<sup>9</sup>

1 James Graham Brown Cancer Center, Louisville, KY; 2 Mount Sinai Comprehensive Cancer Center, Miami Beach, FL; 4 USC Norris Cancer Center, Los Angeles, CA; 5 Hospital Universitario Vall d'Hebron – PPDS, Barcelona, ES; <sup>6</sup>Hospital Universitario HM Sanchinarro – CIOCC, Madrid, ES; <sup>7</sup>ICO l'Hospitalet – Hospital Duran i Reynals, Barcelona, ES; <sup>13</sup>Iovance Biotherapeutics, San Carlos, CA; <sup>9</sup>Yale Cancer Center, New Haven, CT

NCT03645928 Copies of this poster obtained through Quick Response (QR) Code are for personal use only and may not be reproduced without

permission from ASCO® and the

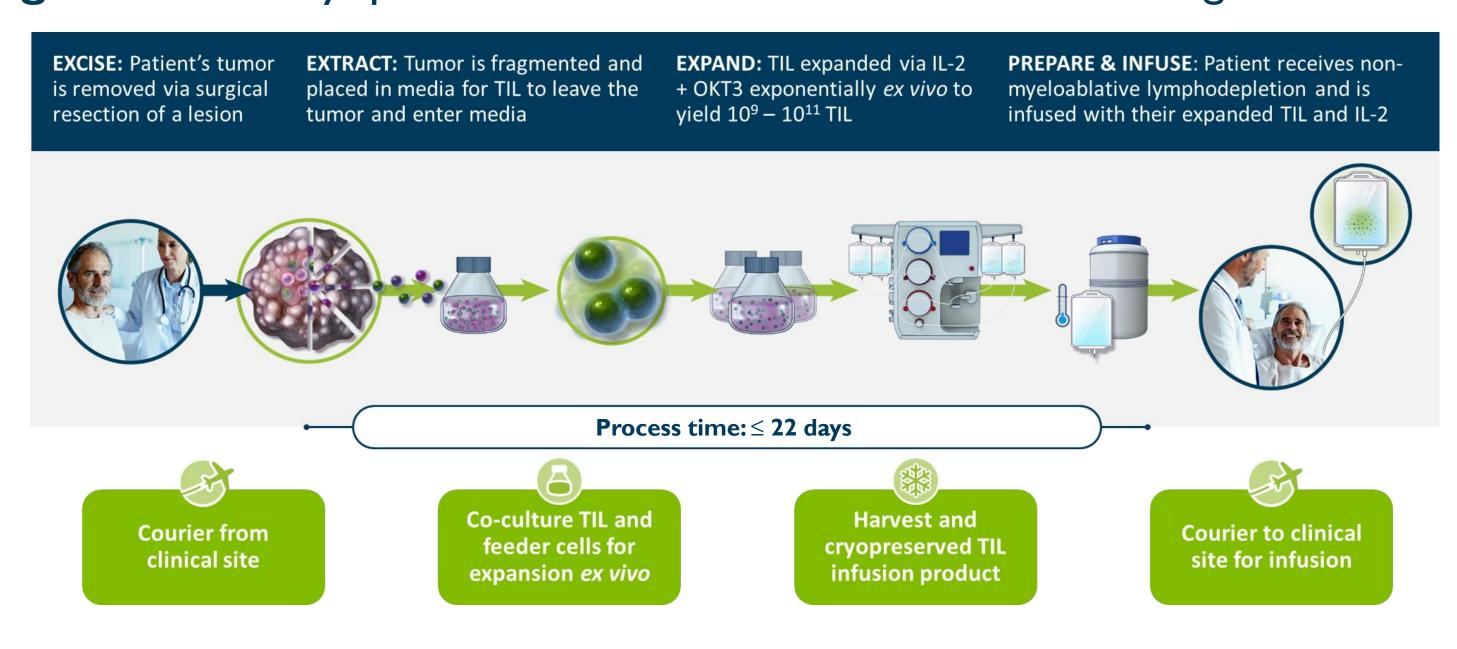
author of this poster

For more information, please contact: Zelanna.Goldberg@lovance.comg Clinical.Inquiries@iovance.com

### BACKGROUND

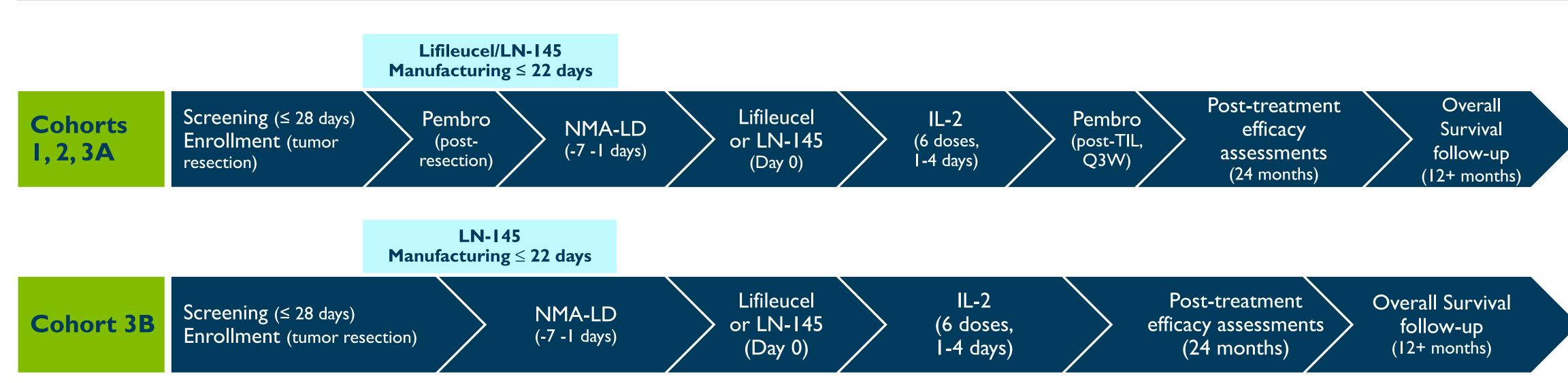
- Metastatic melanoma, head and neck squamous cell carcinoma (HNSCC), and non-small cell lung cancer (NSCLC) are prevalent solid tumors with a combined incidence of 389,000+ and 177,000+ deaths worldwide annually<sup>1</sup>
- Although initial treatment may provide an initial response, duration of response (DOR) is generally short and OS is poor<sup>5-7</sup>
- Tumor infiltrating lymphocytes (TIL) have demonstrated durable complete responses in immunogenic tumors with high mutational burden; the presence of TIL in tumor specimens has been correlated with patient outcome<sup>8-10</sup>
- Pembrolizumab may support trafficking into the tumor prior to and may enhance expansion and efficacy post-TIL infusion by dampening TME suppressor mechanisms 12-14
- This study was designed to evaluate the efficacy and safety of lifileucel and LN-145 either alone or in combination with pembrolizumab in patients with solid tumors

Fig 1. lovance Cryopreserved lifileucel & LN-145 Manufacturing Process



Manufacturing process results in TIL infusion product of polyclonal autologous TIL cells

### STUDY FLOWCHART



Abbreviations: NMA-LD = nonmyeloablative lymphodepletion; IL-2 = interleukin-2

- TIL is preceded by NMA-LD with cyclophosphamide (60 mg/kg x 2 days) and fludarabine (25 mg/m<sup>2</sup> x 5 days), and followed by 6 doses of IL-2 (600,000 IU/kg)
- Patients in Cohort 1, 2 and 3A receive an initial dose of 200 mg IV pembrolizumab between tumor resection and initiation of NMA-LD and continue to receive 200 mg IV pembrolizumab following IL-2 completion for 24 months or until disease progression or unacceptable toxicity

### IOV-COM-202 STUDY OBJECTIVES

### **Primary:**

- Objective response rate (ORR) per RECIST 1.1
- Safety evaluation

#### **Secondary:**

- Duration of response (DOR), disease control rate (DCR), progression free survival (PFS)
- Complete response (CR) rate and Overall Survival (OS)
- \* Primary and secondary objective results will be analyzed independently for each cohort

## **Exploratory:**

- Persistence of lifileucel or LN-145, along with other immune correlates which may affect response, outcome, and toxicity
- Efficacy per irRECIST
- Health-related quality-of-life (HRQoL)

### **SUMMARY**

- Advanced solid tumors in patients with Melanoma, HNSCC and NSCLC represent a high unmet medical need with low survival rates and limited effective treatment options
- The presence of TIL has been correlated with improved outcomes in a number of solid tumors
- TIL have demonstrated efficacy in multiple solid tumors resulting in durable long-term response
- This study aims to assess lifileucel and LN-145 as first-line combination therapy with pembrolizumab for patients with Melanoma, & HNSCC, and either alone or in combination for the treatment of patients with NSCLC
- For patients with multiple solid tumors, TIL may provide durable tumor control with a single treatment

# MAJOR INCLUSION & EXCLUSION CRITERIA

### **Key Inclusion Criteria**

- Histologically/cytologically confirmed diagnosis of:
- Cohort I: Stage IIIC IV melanoma
- Cohort 2: unresectable, recurrent or metastatic HNSCC
- Cohort 3: Stage III or Stage IV NSCLC
- At least I tumor lesion resectable for TIL generation
- A remaining lesion measurable for RECIST I.I/irRECIST response assessment
- 18 years or older
- ECOG performance status 0 or 1
- Adequate bone marrow and organ function

### **Key Exclusion Criteria**

- brain metastases
- Prior immunotherapy for combination cohorts
- autoimmune or inflammatory disorders or active infections
- immunodeficiency
- History of hypersensitivity to any
- higher
- History of obstructive or restrictive pulmonary disease
- History of other malignancies, except for curatively treated with no evidence of disease for  $\geq 3$

### Disclosure

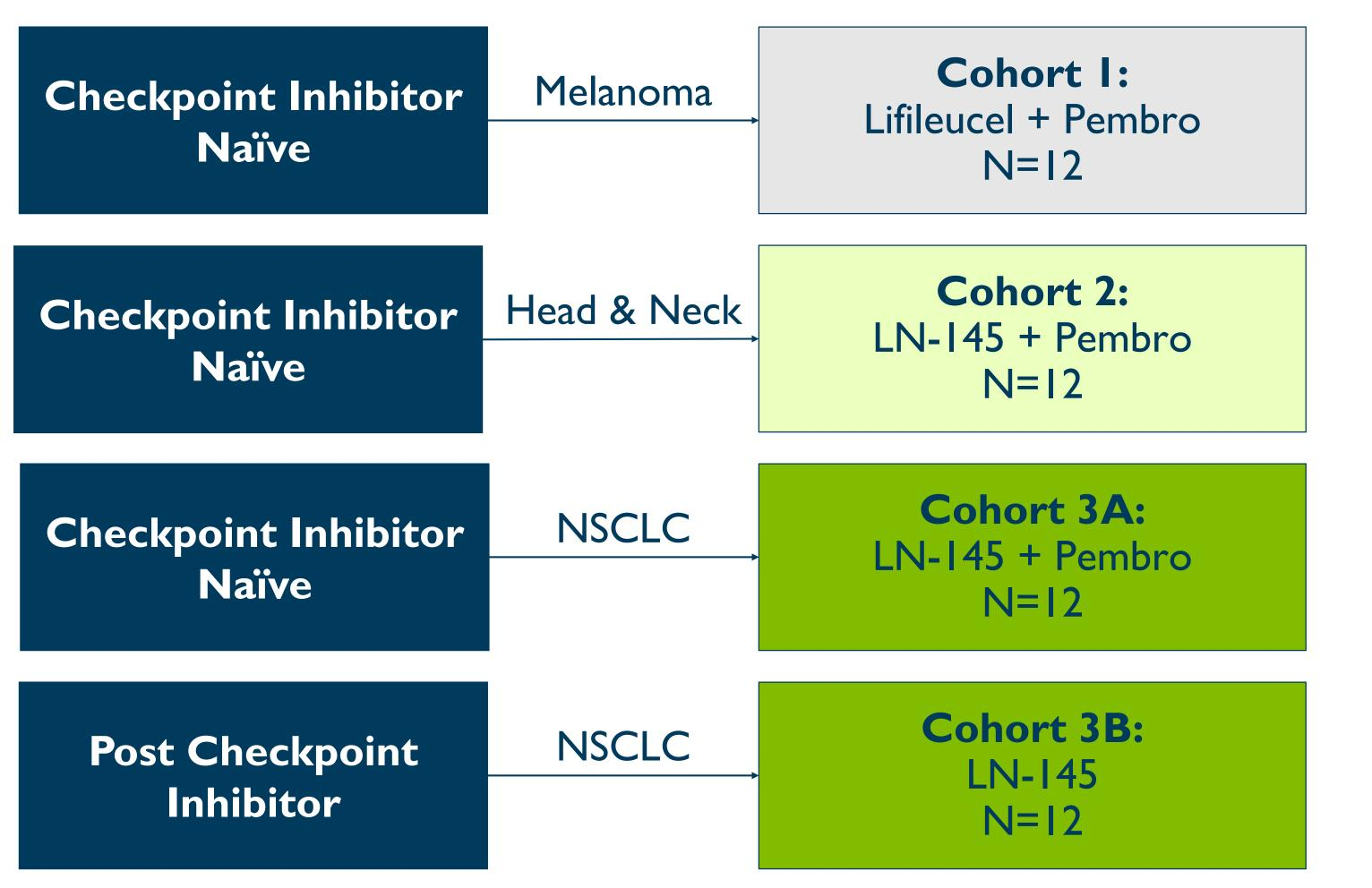
This study and poster are sponsored by Iovance Biotherapeutics, Inc. San Carlos, CA, USA

#### References

**I.** http://www.who.int/uv/faq/skincancer/en/index I.html. 2. https://seer.cancer.gov 3. Long G, et al. NEJM. 2014 4. Argiris et al. Front in Oncol. 2017. 5. Bonomi PD. et al. Cancer. 2010. 6. Mackiewicz and Mackiewicz. Cancer Discov. 2019. **7.** Balermpas P, et al. Br J Cancer. 2014. **8.** Gerber DE, Schiller JH. J Clin Oncol. 2013. 9. Erdag G, et al. Cancer Res. 2012. 10. Wang et al. / Transl Med. 2014. 11. Liu H, et al Cancer Immunol Immunother. 2012. 12. Merck. KEYTRUDA® prescribing information; rev: January 2019. 13. Herbst RS, et al. Nature. 2014. 14. Tumeh PC, et al. Nature. 2014. 15. Karyampudi L, et al. Cancer Res. 2014

### STUDY DESIGN

Figure 2. A Phase 2, Multicenter Study of Autologous Tumor Infiltrating Lymphocytes (lifileucel or LN-145) in Patients with Solid Tumors (NCT03645928)



### Prior cell therapy

- Symptomatic and/or untreated
- Active or prior documented
- Primary or acquired
- components of TIL therapy
- LVEF < 45% or NYHA Class II or
- years