Safety and efficacy of cryopreserved autologous tumor infiltrating lymphocyte therapy (LN-144, lifileucel) in advanced metastatic melanoma patients following progression on checkpoint inhibitors

ADVANCING IMMUNO-ONCOLOGY

999 Skyway Road, STE 150, San Carlos, CA 94070 For more information, please contact Kelly DiTrapani

Amod Sarnaik¹, Sajeve Samuel Thomas², Diwakar Davar³, John M. Kirkwood³, Harriet Kluger⁴, Jose Lutzky⁵, Melissa Wilson⁶, Anna C. Pavlick⁷, Brendan Curti⁸, Eric Whitman⁹, Karl Lewis ¹⁰, Giao Phan¹¹, Omid Hamid¹², Evidio Domingo-Musibay¹³, Marc Ernstoff¹⁴, Hendrik-Tobias Arkenau¹⁵, Judit Olah¹⁶, Pippa Corrie¹⁷, Stéphane Dalle¹⁸, Salvador Martin-Algarra¹⁹, Gregory Daniels²⁰, Lavakumar Karyampudi²¹, Toshimi Takamura²¹, Debora Barton²¹, Sam Suzuki²¹, Nancy L. Samberg²¹, Maria Fardis²¹, Jason Chesney²²

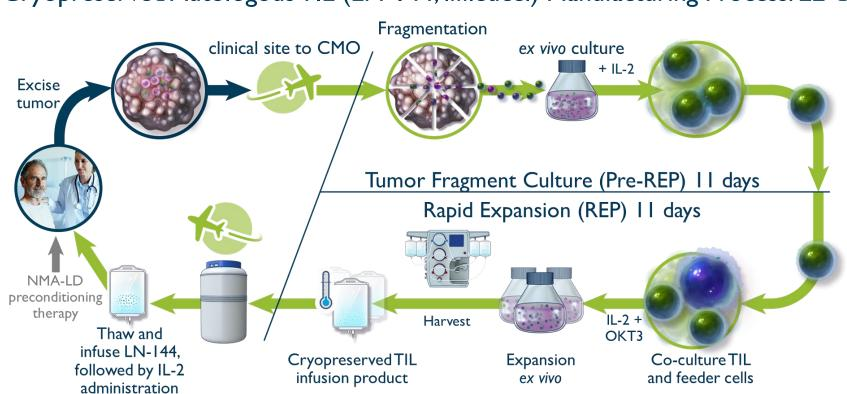
1Moffitt Cancer Center, Tampa, FL, USA; 2Univ. of Florida Health Cancer Center, Philadelphia, PA, USA; 4Yale Cancer Center, Pittsburgh, PA, USA; 5Mount Sinai Comprehensive Cancer Center, Philadelphia, PA, USA; 5Mount Sinai Comprehensive Cancer Center, Pittsburgh, PA, USA; 5Mount Sinai Comprehensive Cancer Center, PA, USA; 5Mount Sinai Center, PA, USA; 5Mount Portland, OR, USA; 9Atlantic Health System Cancer Care, Morristown, NI, USA; 10Univ. of Colorado Health Cancer Care-Anschutz Medical Campus; Aurora, CO, USA; 11Virginia Commonwealth University-School of Medicine, Richmond, VA, USA; 15Sarah Cannon Research Institute, London, UK; 16Szegedi Tudomanyegyetem Szent-Györgyi Albert Klinikai Központ, Csongrad, HU; 17Addenbrooke's Hospital, Cambridge, UK; 18Centre Hospitalier Lyon Sud, Rhone-Alpes, FR; 19Clínica Universidad de Navarra, Pamplona, Navarra, Pamplona

BACKGROUND

- · Adoptive cell therapy (ACT) utilizing tumor-infiltrating lymphocytes (TIL) leverages and enhances the body's natural defense against cancer
- TIL has demonstrated antitumor efficacy:
- Durable long-term responses in heavily pretreated patients¹
- C-144-01 (NCT02360579) is an ongoing Phase 2 multicenter study:
 - Investigational agent: autologous TIL (lifileucel; LN-144)
 - Patient population: unresectable metastatic melanoma who have progressed on checkpoint inhibitors and BRAF/MEK inhibitors (if BRAF mutated)
 - Manufacturing conditions: central manufacturing of cryopreserved TIL, 22 day duration

Rosenberg, S.A., et al. Durable Complete Responses in Heavily Pretreated Patients with Metastatic Melanoma Using T-Cell Transfer Immunotherapy. Clinical Cancer Research, 17(13), 4550-4557.

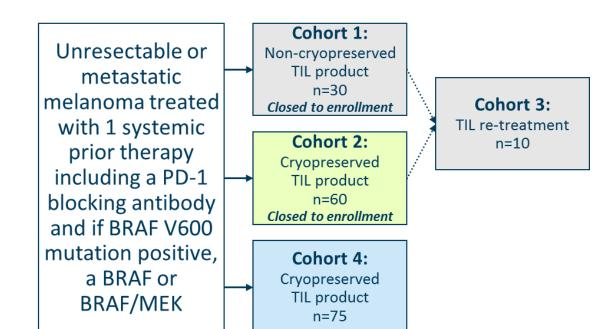
Figure 1. Cryopreserved Autologous TIL (LN-144, lifileucel) Manufacturing Process: 22-days



STUDY DESIGN

Iovance C-144-01 Phase 2 Trial in Metastatic Melanoma

Phase 2, multicenter study to assess the efficacy and safety of autologous Tumor Infiltrating Lymphocytes (LN-144) for treatment of patients with metastatic melanoma (NCT02360579)



Endpoints:

- Primary: Efficacy defined as investigator assessed ORR
- Secondary: Safety and efficacy

Study Updates:

- Cohort 2 fully enrolled and closed to new enrollment
- Cohort 2 preliminary efficacy, safety and biomarker data presented here (n=47, Data extract as of 25 Oct

Registrational Cohort 4 now enrolling:

- 75 patients
- BIRC ORR endpoint

METHODS

- Data extract as of 25 October 2018 for Cohort 2
- Cohort 2 Safety & Efficacy Sets: 47 patients who underwent resection for the purpose of TIL generation and received lifileucel infusion
- Biomarker data has been shown for all available data read by the date of the data cut

Table I. Patient Characteristics

CHARACTERISTIC	Cohort 2, N=47, (%)		
Gender, n (%)			
Male	27 (57)		
Female	20 (43)		
Age			
Median	56		
Min, Max	30,77		
Prior therapies, n (%)			
Mean # prior therapies	3.3		
Anti-CTLA-4	37 (79)		
Anti-PD-I	47 (100)		
BRAF/MEK	12 (26)		
Target Lesion Sum of Diameter (n	nm)		
Mean (SD)	112 (73)		
Min, Max	17, 343		

CHARACTERISTIC	Cohort 2, N=47, (%)		
Baseline ECOG score, n (%)			
0	27 (57)		
1	20 (43)		
BRAF Status, n (%)			
Mutated V600	14 (30)		
Wild Type	32 (68)		
Unknown	I (2)		
Baseline LDH (U/L)			
Median	246		
I-2 times ULN	12 (26)		
> 2 times ULN	7 (15)		
Number of Target & Non-Target Lesions (at Base Line)			
>3	37 (79)		
Mean	6		

RESULTS

Table 2. Treatment Emergent Adverse Events (≥ 30%)

	Cohort 2 (N=47)			
PREFERRED TERM	Any Grade, n (%)	Grade 3/4, n (%)	Grade 5, n (%)	
Number of patients reporting at least one Treatment-Emergent AE	47(100)	45 (95.7)	2 (4.3)*	
Thrombocytopenia	42 (89.4)	38 (80.9)	0	
Chills	36 (76.6)	3 (6.4)	0	
Neutropenia	29 (61.7)	25 (53.2)	0	
Febrile neutropenia	28 (59.6)	25 (53.2)	0	
Anemia	27 (57.4)	22 (46.8)	0	
Pyrexia	25 (53.2)	7 (14.9)	0	
Hypophosphatemia	23 (48.9)	17 (36.2)	0	
Leukopenia	21 (44.7)	20 (42.6)	0	
Fatigue	17 (36.2)	0	0	
Hypotension	17 (36.2)	4 (8.5)	0	
Lymphopenia	17 (36.2)	17 (36.2)	0	
Tachycardia	15 (31.9)	I (2.I)	0	

^{*} One death was due to intra-abdominal hemorrhage considered possibly related to TIL and one was due to acute respiratory failure assessed as not related to TIL per investigator assessment.

Patients with multiple events for a given preferred term are counted only once using the maximum grade under each preferred term. Treatment-Emergent Adverse Events refer to all AEs starting on or after the first dose date of TIL up to 30 days. III

Cohort 2 has:

- 3.3 mean prior therapies, ranging from 1-9
- High tumor burden at baseline 112 mm sum of diameters for the target lesions

Cohort 2 (lifileucel): Infusion Product and TIL Therapy Characteristics

- Mean number of TIL cells infused: 26 x 10⁹
- Median number of IL-2 doses administered was 6.0
- 72% of patients had a reduction in tumor burden
- Median follow up is 6.0 months
- Median DOR is 6.4 months: Range of DOR was from 1.3+ to 14+ months

DISCLOSURE

• This study and poster are sponsored by lovance Biotherapeutics. Inc • MF, LK, DB, TT, SS, and NS are employees or consultants of lovance

ACKNOWLEDGMENT

• All listed authors meet the criteria for authorship set forth by the International Committee for Medical Journal Editor • The authors would like to thank the patients and their families for participation in the study • The authors would also like to acknowledge the support and dedication of all site team members from all the clinical trial institutions

Table 3. Efficacy

Objective Response Rate

Partial Response (PR+ uPR1)

Complete Response

RESPONSE

Stable Disease

Non-Evaluable*

Progressive Disease

Disease Control Rate

* NE due to not reaching first assessment

PATIENTS, N=47

n (%)

18 (38%)

I (2 %)

17 (36%)

18 (38%)

7 (15%)

4 (9%)

36 (77%)

• The authors would like to acknowledge lovance team for their contributions

uPRs (4) were all due to timing not having reached the second assessment

Figure 2. Efficacy: Best Overall Response

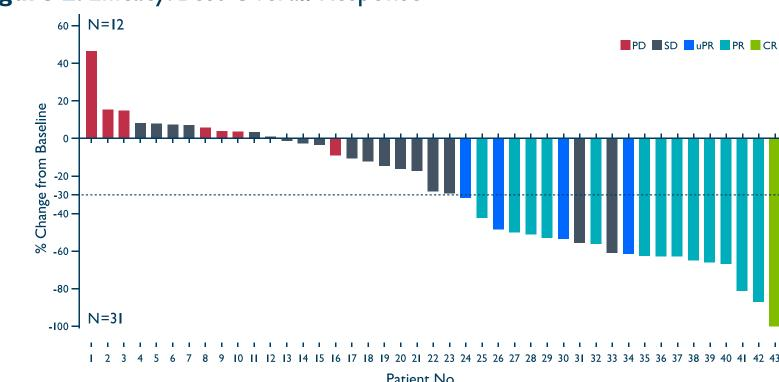


Figure 3. Time to Response for Evaluable Patients (PR or Better)

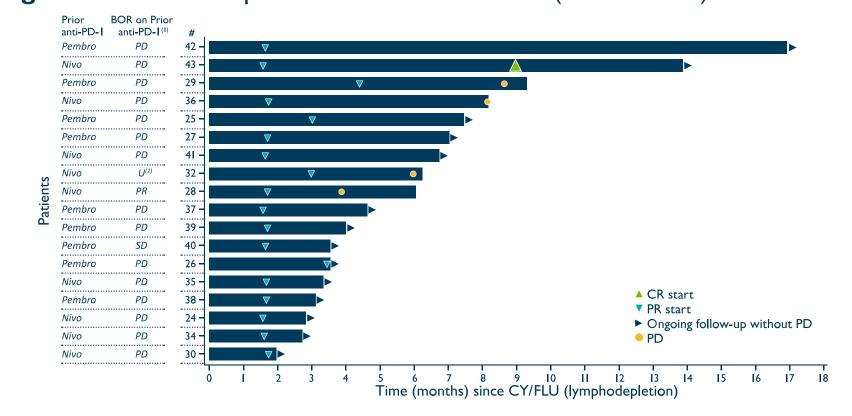
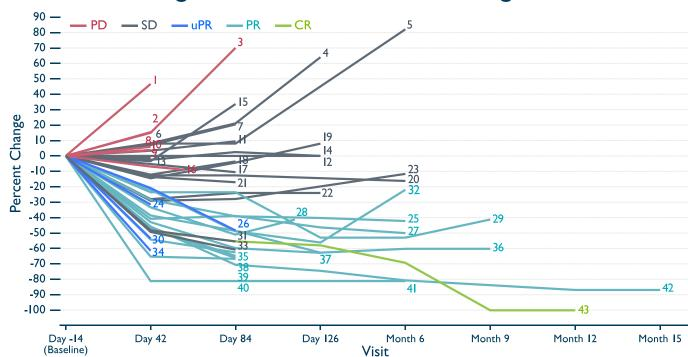


Figure 4. Percent Change from Baseline in Sum of Target Lesion Diameters over Time



CONCLUSIONS

- In heavily pretreated metastatic melanoma patients, efficacy to date is notable:
- ORR: 38%
- Median DOR: 6.4 months, range 1.3+ to 14+ - DCR: 77%
- 16/17 had no response to prior anti-PD-1

Lifileucel autologous TIL has potential efficacy for patients with metastatic melanoma

Now enrolling for melanoma registrational Cohort 4